

HG ATC SERIES



HYBRID BENDING MACHINE WITH AUTOMATIC TOOL CHANGER













HYBRID BENDING MACHINE WITH AUTOMATIC TOOL CHANGER

VASTLY REDUCED DAILY SETUP TIMES RAPID TURNAROUND BETWEEN JOBS

AMADA engineered the HG-ATC as an ideal solution for variable lot sizes and complex tool layouts. The Automatic Tool Changer (ATC) can load even the most complex tool layout within three minutes and allows operators of varied experience levels to efficiently utilise this bending system.

The key benefits of the ATC are:


- Quick tool setups
- Four independent tool manipulators
- Automatic and safe tool locking by hydraulic clamps
- Possible reverse orientation of tools


Other standard features on the HG-ATC include:

- AMNC 3i: the latest touchscreen numerical control
- An integrated bend sensor that guarantees consistent bend angle accuracy
- A servo/hydraulic drive system that consumes less energy than a conventional press brake




TYPICAL PROCESSING SAMPLES



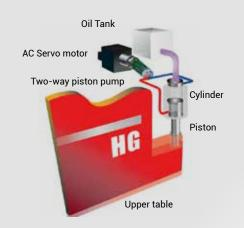


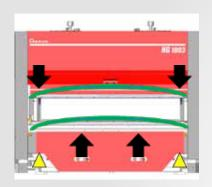
DAILY PRODUCTION EXAMPLE*





HIGHLY ACCURATE BENDING FUNCTION





UNIQUE HYBRID DRIVE SYSTEM

Thanks to its independent AC-SERVO motor drive and its highly efficient bidirectional hydraulic pumps, the bending operation offers the following key benefits:

- Extremely fast approach, bending and return speeds provide faster cycle times and produce more parts per hour
- Unrivalled ram positioning and repeatability of ±0.001mm
- Programmable ram tilting and free off-center bending capacity allows for quick setup of multi-stage part bending
- Low power consumption: thanks to Hybrid technology, apparent power (kW) is reduced and, as the pump is activated on demand, it is more energy-efficient.
- Stable hydraulic oil temperature ensures consistent angular accuracy
- Less hydraulic oil and fewer oil changes are required
- Very low noise level

DYNAMIC HYDRAULIC CROWN BENDING

The hydraulic cylinders located in the lower beam of the machine automatically compensate for any upper beam deflection:

- Achieves consistent bend angles throughout the entire length of the machine
- Operators can program a complete workflow by staging multiple tool setups along the bed
- The crowning system is able to detect real force and can actively compensate for upper beam deflection

AUTOMATIC INTELLIGENT TOOLING SETUP



AUTOMATIC TOOL CHANGER

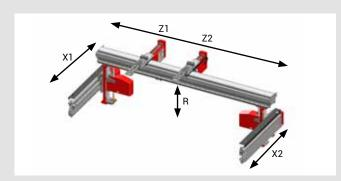
Equipped with an ATC (Automatic Tool Changer) the HG-ATC provides unmatched flexibility and productivity. The ATC is capable of storing 15 punches and 18 dies (1003 model) or 18 punches and 25 dies (2204 model). Locating and loading the appropriate tooling is quick and efficient. The system's four-axis manipulator precisely selects and places punches and dies from the tool magazine - avoiding costly delays typically associated with conventional tool changes. The manipulators can move independently and a clever algorithm guarantees the best setup time. HG-ATC features and benefits include:

- Much quicker and more precise tool setup compared to manual operation
- Possibility to introduce rush jobs seamlessly
- Perfect for small batch sizes and complex tool layouts
- Huge ergonomic advantage for the operator



Rotating stockers enable punches to be installed in reverse orientation

BENDING PRECISION



BACK GAUGE SYSTEM

Flexible, accurate and high performance back gauge, made of an extruded aluminium alloy and exclusively made for AMADA. The use of this technology allows a very light but strong and rigid moving element, giving maximum speed and maintaining long term accuracy.



DELTA X FINGERS

- A useful feature when bending asymmetrical work
- A flexible position with pin exchange is possible




SENSOR FINGERS

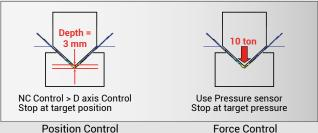
- Eliminates gauging errors
- Sensor pauses the bend process if the part becomes separated from the gauge







Constant result



Force Control

THICKNESS DETECTION SYSTEM (TDS)

TDS detects variations in material thickness and automatically adjusts the bend position to provide accurate and stable bending results.

FORCE CONTROL SYSTEM

Accurate bending is achieved by perfect force calculation and control. This function for angle control is possible with the correct tools and angle combination.



DIGIPRO

The AMADA Digipro is a highly-accurate, electronic anglemeasuring device that transmits the measured angle wirelessly to the press brake's NC.

The program is then automatically corrected as required, providing a precise bend angle.



Bi-S SYSTEM

This automatic angle-adjustment device ensures highly accurate bending even when material thickness and properties vary from part to part.

This removes the need for test bending and adjustment of the initial bend angle, which eliminates scrap and reduces setup time.



EASY OPERATION











AMNC 3i

The AMNC 3i control is optimised for ease of use.

- The multi-touch LCD panel, with its user-friendly design, provides intuitive smartphone like operation
- The 18.5 inch vertical display means you can view all the necessary program and bend information on one screen

SAFETY AND SECURITY



Safety device

The machine is equipped with a laser security system (AKAS III) that is positioned automatically.



Safety door

During the automatic tool change, a vertical sliding door protects the operators. It is manually closed and opens automatically at the end of the tool loading cycle.

BENDING CAM SOFTWARE

CAD/CAM automatically selects tools, creates tool layouts and bend sequences.



Auto Batch Mode

CAM software creates programs without operator intervention.

Common Tool layout

CAM software proposes a common tool layout for a maximum of 99 parts.

The AMNC 3i control uses offline programs to reduce setup time and increase machine efficiency.



VIRTUAL PROTOTYPE SIMULATION SYSTEM

VPSS 3i Bend is the Intelligent, Interactive and Integrated software environment that surrounds the new AMADA solutions. This system considers the complete assembly and manufacturing process from the very beginning.



OTHER FUNCTIONS AND OPTIONAL EQUIPMENT



Automatic slide foot pedal

 The bending control pedal moves according to the operators position to avoid manual repositioning; improving ergonomics and saving time



Hand wheel

- Easy adjustment of all axes
- Simple and flexible manual adjustments



Bar code reader

- Built-in bar code reader
- Eliminates program search time and errors



Hydraulic tool holder

In case of manual setup:

- Front installation/front removal
- No pipes on rear side



LED light (rear and front)

 LED lights are installed on each side of the upper beam to increase visibility of the work area



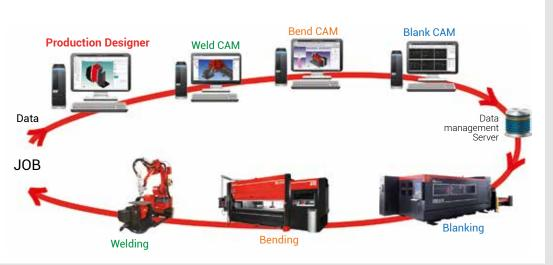
Die holder cleaning

- Integrated and automatic die holder cleaning guarantees a totally automatic tool changing solution


THE SHEET METAL DIGITAL FACTORY


AMADA proposes digital manufacturing using VPSS (Virtual Prototype Simulation System).

All data is created in the office and utilised in the workshop via a network.



DIMENSIONS





| HG-ATC | | 1003 | 2204 |
|---|----|-------|-------|
| Total length (L) + 1450 mm with NC arm opened | mm | 6050 | 7125 |
| Total width (W) | mm | 3210 | 2528 |
| Total height (H) | mm | 2990 | 3335 |
| Machine mass | kg | 10500 | 22100 |

MACHINE SPECIFICATIONS

| HG-ATC | | 1003 | 2204 |
|----------------------------------|------|-----------|-----------|
| Capacity | kN | 1000 | 2200 |
| Beam length | mm | 3110 | 4300 |
| Table width | mm | 60 | 90 |
| Distance between frames | mm | 2700 | 3760 |
| Throat depth | mm | 450 | 450 |
| Open height (with punch holders) | mm | 596 (436) | 596 (436) |
| Stroke | mm | 250 | 250 |
| Working height | mm | 984 | 989 |
| Number of crowning cylinders | | 2 | 3 |
| Maximum approach speed | mm/s | 200 | 200 |
| Maximum bending speed | mm/s | 20 | 20 |
| Maximum return speed | mm/s | 250 | 250 |

ATC SPECIFICATIONS

| HG-ATC | | 1003 | 2204 |
|---------------------------------|----|----------|----------|
| Tool clamp | | AMTS III | AMTS III |
| Tool holder length | mm | 3060 | 4250 |
| Number of tool stockers (dies) | | 18 | 25 |
| Number of tool stockers (punch) | | 15 | 18 |
| Tool layout length | mm | 15~3000 | 15~4000 |
| Tool length increments | mm | 5 | 5 |

Specifications, appearance and equipment are subject to vary without notice by reason of improvement or regional requirement.



For Your Safe Use

Be sure to read the operator's manual carefully before use.

When using this product, appropriate personal protection equipment must be used.

The official model name of machine described in this catalogue is HG. Use the registered model name when you contact the authorities for applying for installation, exporting, or financing. The hyphened spelling HG SERIES is used in some portions of this catalogue for ease of readability. Hazard prevention measures are removed in the photos used in this catalogue.

AMADA UK LTD.

Spennells Valley Road, Kidderminster, Worcestershire DY10 1XS United Kingdom Tel: +44 (0)1562 749500 Fax: +44 (0)1562 749510 www.amada.co.uk

AMADA SA

Paris Nord II 96, avenue de la Pyramide F-93290 Tremblay France

Tél: +33 (0)149903000 Fax: +33 (0)149903199 www.amada.fr

AMADA GmbH

AMADA Allee 1 42781 Haan Germany

Tel: +49 (0)2104 2126-0 Fax: +49 (0)2104 2126-999 www.amada.de

AMADA ITALIA S.r.I.

Via AMADA I., 1/3 29010 Pontenure (PC) Italia

Tel: +39 (0)523-872111 9 Fax: +39 (0)523-872101 www.amada.it

